



CiteScore[™] metrics FAQs

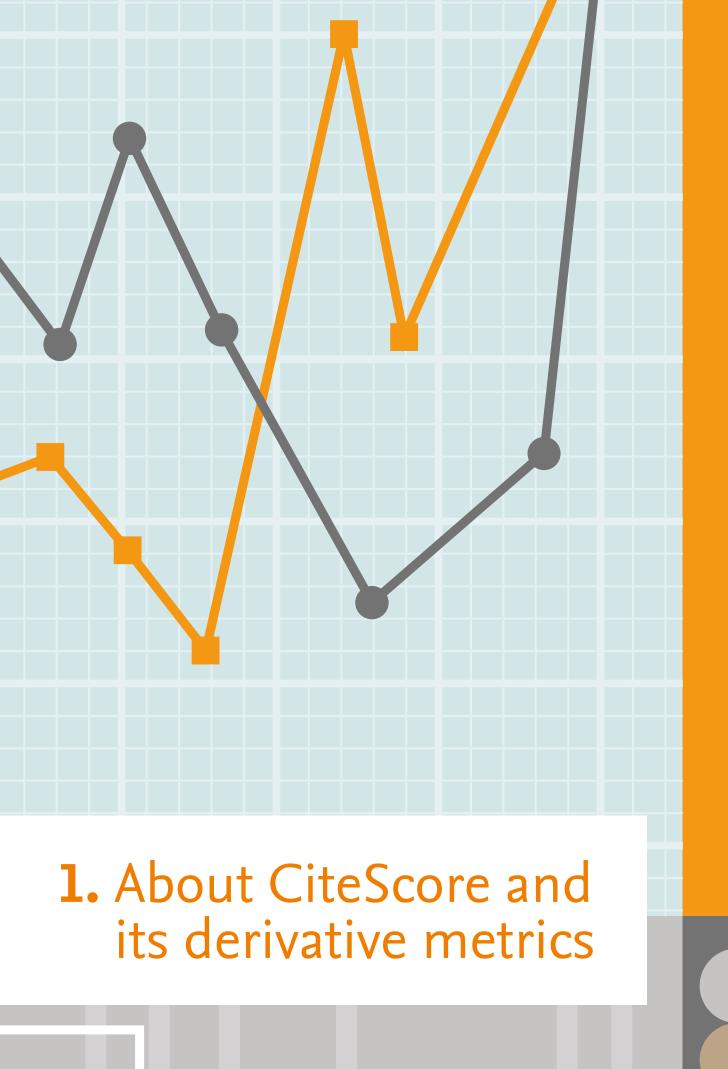
December 2016



Contents

1.	Abou	t CiteScore and its derivative metrics	4
	1.1	What is CiteScore?	5
	1.2	Why don't you include articles-in-press in CiteScore?	5
	1.3	Why don't you include abstracts in CiteScore?	6
	1.4	Are documents that were published in supplements and/or special issues included in the CiteScore calculation?	6
	1.5	How did you calculate the static CiteScore metrics from Scopus.com?	6
	1.6	What is CiteScore Tracker?	6
	1.7	Which database are CiteScore metrics calculated from?	7
	1.8	How do I feed back to Scopus if I find an error in the data?	7
	1.9	Why is the CiteScore value that I've calculated from Scopus different from the one that's published?	7
	1.10	How much do CiteScore metrics cost?	8
	1.11	Can I export CiteScore metrics?	8
	1.12	Which titles are CiteScore metrics available for?	8
	1.13	When do new serials get CiteScore metrics?	8
	1.14	Why doesn't a serial title have CiteScore metrics?	8
	1.15	How is the CiteScore calculation different from the Impact Factor calculation?	9
	1.16	Why does this serial title have a lower CiteScore than Impact Factor?	10
	1.17	Why does this serial title have a higher CiteScore than Impact Factor?	10
	1.18	Why is this serial title's rank different than its rank with the Impact Factor?	10
	1.19	Why does CiteScore have a 3 year publication window?	10
	1.20	Why do you include all types of documents in the CiteScore calculation?	11
		Recognizing the total influence of a serial title on the scholarly community	11
		Reducing the ease of manipulation of the metric	11
		Disagreements over document type classification	11
	1.21	How do I compare between subject fields using CiteScore?	12
	1.22	What is the baseline so I know whether a CiteScore of 3.64 is good in the serial title's subject field?	12
	1.23	What are the benefits of CiteScore Tracker?	12
	1.24	How are self-citations handled?	13
	1.25	How should I refer to CiteScore metrics?	13

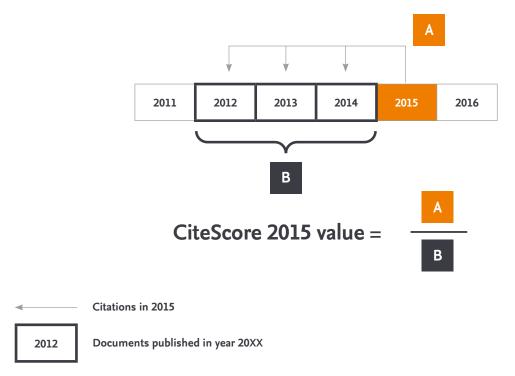
2. The	journal "basket of metrics"	14
2.1	Why have you added CiteScore metrics alongside SNIP and SJR?	15
2.2	Why have you replaced IPP in Scopus?	15
2.3	When is it useful to use a serial title metric?	15
2.4	Which serial title metric should I use?	16
2.5	When should I use CiteScore, and when should I use CiteScore Tracker?	16
2.6	When should I avoid using a metric for serial titles?	17
2.7	When should I use journalmetrics.scopus.com and when should I use scopus.com?	17
2.8	Why isn't there a SNIP or SJR Tracker that is updated monthly, like CiteScore?	17
2.9	How is CiteScore Percentile calculated?	18
2.10	How is Document Count calculated?	20
2.11	How is Citation Count calculated?	20
2.12	How is % Cited calculated?	20
2.13	What are quartiles?	21
3. Scopu	us and CiteScore metrics	22
3.1	When I click on the numerator of CiteScore Tracker, why is the number of citing documents	
	different from the number shown in the CiteScore numerator?	23
3.2	When I click on the denominator of CiteScore Tracker, why is the number of documents different	
	from the number shown in the CiteScore denominator?	23
3.3	Why can't I see all the documents underlying the numerator and denominator?	23
3.4	Why is the serial title I'm looking at in a different subject category from what I'm used to?	23
3.5	Is Scopus representative of global publisher activity?	24
3.6	Is Scopus time-biased towards particular publishers?	24
3.7	Does Scopus index all of the journals that have an Impact Factor?	24
3.8	How does Scopus categorize serial titles into subject areas?	24



1.1 What is CiteScore?

CiteScore is a simple way of measuring the citation impact of serial titles such as journals. Serial titles are defined as titles which publish on a regular basis (i.e. one or more volumes per year).

CiteScore calculates the average number of citations received in a calendar year by all items published in that journal in the preceding three years. The calendar year to which a serial title's issues are assigned is determined by their cover dates, and not the dates that the serial issues were made available online. The method of calculation for CiteScore 2015 is illustrated below.



Articles-in-press are indexed in Scopus for some publishers, but are not included in the CiteScore calculation.

1.2 Why don't you include articles-in-press in CiteScore?

Articles-in-press in Scopus are not processed in the same way as regular Scopus items. For example, in Scopus the cited reference list is not available for articles-in-press and therefore they do not contribute citations to other documents in the same way as regular Scopus articles. Also, Scopus does not receive articles-in-press from all serial titles and publishers.

We therefore exclude articles-in-press from the CiteScore calculation to offer consistency and avoid bias between serial titles and publishers.

1.3 Why don't you include abstracts in CiteScore?

Abstracts are not indexed in Scopus and are not included in the denominator of the CiteScore calculation.

Citations to abstracts from other indexed papers are also not to be included in the numerator of the CiteScore calculation. There is no possibility of inconsistency in the types of documents included in the numerator and denominator in CiteScore.

1.4 Are documents that were published in supplements and/or special issues included in the CiteScore calculation?

All documents that are covered by Scopus as an integral part of the serial title are included in the CiteScore calculation.

1.5 How did you calculate the static CiteScore metrics from Scopus.com?

CiteScore metrics (not CiteScore Tracker metrics) are reported once per year, and do not change, so they are suitable for reporting the citation impact of a serial title. Scopus.com is a dynamic database and changes daily.

The CiteScore metrics are created from a snapshot of Scopus, and represent the relative performance of serial titles at that point in time. The metrics for previous years have been calculated by recreating the Scopus database as it was at that time.

1.6 What is CiteScore Tracker?

CiteScore Tracker is calculated in the same way as CiteScore, but for the current year rather than previous, complete years. The CiteScore Tracker calculation is updated every month, as a current indication of a title's performance.

The numerator (citation count) of the current year's metric builds up every month as additional citations are received, so that the construction is consistent with the construction of the complete year CiteScore. CiteScore Tracker is not based on a rolling 12 month window.

The metric values will be fixed in the spring, and then the Tracker will be calculated for the subsequent year. For example, CiteScore 2016 will be complete and fixed in the spring, when CiteScore Tracker 2017 will start to be displayed in Scopus.com.

1.7 Which database are CiteScore metrics calculated from?

CiteScore metrics are calculated from Scopus data. They are calculated from the same version of Scopus.com that users have access to, without any modifications being applied.

In comparison, the Impact Factor is generated from the Journal Citation Reports [JCR], and not from the Web of Science. As explained in this paper, the JCR links citations to the journal level, and is different from the Web of Science which links citations to the individual article level; it is not always possible to link a citation to the individual article, but it may still be possible to link it to the journal. The JCR database, from which the Impact Factor is calculated, is not available to users.

1.8 How do I feed back to Scopus if I find an error in the data?

Scopus help functionality is available for both subscribers and guest users.

Corrections to Scopus content can be requested via the in-product support function, or by using this direct link to the feedback form: help.elsevier.com/app/ask_scopus/p/8150/. Approved corrections to the Scopus database will be incorporated into CiteScore Tracker at the next monthly refresh.

1.9 Why is the CiteScore value that I've calculated from Scopus different from the one that's published?

If you have calculated the CiteScore Tracker value yourself, the difference is due to the currency of CiteScore Tracker lagging behind that of the Scopus database. CiteScore Tracker is updated every month, and Scopus data are updated every day.

If you have calculated CiteScore for a complete year, such as CiteScore 2015 or CiteScore 2011, the difference is due to these metrics representing a snapshot in time of the Scopus database (Scopus) that is updated daily. These metrics represent CiteScore metrics as it was on the date of calculation, and ongoing improvements to Scopus data may have resulted in changes to the count of citations or documents. These improvements may be due to:

- Content initiatives, such as the addition of books, proceedings, and citations back to 1970: www.elsevier.com/solutions/scopus/content
- 2. Addition of newly accepted titles. Find out more about title submission here: www.elsevier.com/solutions/scopus/content/content-policy-and-selection
- Error correction, such as filling occasional gaps in indexing and correcting links between citations and the document it is citing. Find out more about content coverage here: www.elsevier.com/ data/assets/pdf_file/0007/69451/scopus_content_coverage_guide.pdf

1.10 How much do CiteScore metrics cost?

CiteScore metrics don't cost anything. They are free, just like the other journal metrics, SNIP and SJR, which we provide.

1.11 Can I export CiteScore metrics?

Yes, you can download a spreadsheet of all CiteScore metrics from journalmetrics.scopus.com.

1.12 Which titles are CiteScore metrics available for?

CiteScore metrics are available for all serial titles in the Scopus May 2016 title list that have enough data available to calculate the metric. The types of serial titles available are journals, conference proceedings, book series, and trade journals.

1.13 When do new serials get CiteScore metrics?

Journals that are newly indexed in Scopus receive a version of CiteScore metrics as quickly as possible. A new serial will have CiteScore metrics in the year following the first year of indexing. The first CiteScore metrics will be based on a partial year of citations (A in the example on page 5), and part of a year of publications (B in the example on page 5).

This is one of the benefits of updating CiteScore Tracker monthly.

1.14 Why doesn't a serial title have CiteScore metrics?

- The title may not be a serial title. A serial titles is defined as one which publishes on a regular basis (i.e. one or more volumes per year). Stand-alone books do not have CiteScore metrics
- If the title is a serial, it cannot have CiteScore metrics if there are not enough data. The minimum data needed to calculate CiteScore metrics are a partial year of citations (A in the example on page 5), and part of a year of publications (B in the example on page 5). There may not be enough data if the serial title is newly indexed, or has been discontinued in Scopus
- Only serial titles that are being actively indexed in Scopus, and qualify for a 2015 CiteScore metrics and/or 2016
 CiteScore Tracker metrics, will receive a CiteScore metrics at launch. As new titles are added to Scopus, they will receive CiteScore metrics as explained in point 1.9
- At launch (December 2016), serial titles that were covered in the May 2016 title may have CiteScore metrics. Titles that were added to the title list after May 2016 do not have CiteScore metrics

1.15 How is the CiteScore calculation different from the Impact Factor calculation?

There are two methodological differences from the Impact Factor, relating to the numerator (A) and denominator (B) of the calculation. Let's consider CiteScore 2015 for Forensic Science International.

For both CiteScore and Impact Factor, the numerator, A, is the number of citations received by Forensic Science International in 2015, but:

- For CiteScore, A is the number of citations received in 2015 by any of the content it published in the 3 previous years, 2012, 2013 and 2014
- For the Impact Factor, A is the number of citations received in 2015 by any of the content it published in the 2 previous years, 2013 and 2014. There is also a version of the Impact Factor which considers content in the previous 5 years. A detailed discussion of the Impact Factor numerator is available <a href="https://example.com/here-exampl

This table gives some examples of citations which are and are not included in CiteScore. Citations not included in CiteScore will be counted by some other metrics – one reason why a basket of metrics is important.

Citation made to Forensic Science International in year	Publication year of the document in Forensic Science International that was cited	Will citation be counted in 2015 CiteScore?
2015	2013	Yes
2015	2015	No
2015	2012	Yes
2016	2015	No (but it will be included in CiteScore 2016)
2014	2012	No (but it will be included in CiteScore 2014)

The denominator, B, is a count of documents published in the 3 (CiteScore), or 2 or 5 (Impact Factor) previous years.

- For CiteScore, B is all documents indexed in Scopus in these years, which includes original research articles, reviews, conference papers, letters, editorials, errata, and so on
 - Abstracts are not indexed in Scopus and so are not counted in the denominator
 - Citations to abstracts from other indexed papers are also not to be included in the numerator of the CiteScore calculation. There is no possibility of inconsistency in the types of documents included in the numerator and denominator in CiteScore
- For Impact Factor, B is the "citable items" indexed
 - Traditionally, Clarivate Analytics (previously Thomson Reuters) count all Research Articles, Notes (including Short Communications), Reviews (including Mini-Reviews), and full-length Proceedings Papers as source items. Other articles types are traditionally non-citable e.g. short abstracts, letters to the editor, news items, and editorials are always non-citable
 - But, if a "non-citable" type begins to show the characteristics of a research article, as described in this paper, there is a strong chance that it will be considered "citable". Case reports, predominantly found in medical literature, are a good example of this because there are so many types; the decision is made on a journal-by-journal basis, so a case study in one journal may be "citable" but a case study in another journal may not be
- CiteScore counts all documents since they all have the potential to attract citations, and the Impact Factor counts the documents considered most likely to attract citations. CiteScore is independent of the document-type classification.

1.16 Why does this serial title have a lower CiteScore than Impact Factor?

Serials that publish a lot of documents that are not considered to be "citable" according to the Impact Factor calculation will most likely have a lower CiteScore than Impact Factor. This is because the denominator in the CiteScore calculation counts all items indexed in Scopus, whereas the Impact Factor considers only "citable items", generally taken to be articles and reviews.

1.17 Why does this serial title have a higher CiteScore than Impact Factor?

Scopus has a broader coverage than the Journal Citation Reports, so that the amount of citations captured per serial title is on average around 10% higher. Serial titles that publish only or almost exclusively "citable items", generally taken to be articles and reviews, will benefit from the increase in the numerator of CiteScore relative to the Impact Factor while not being affected by the increase in the denominator due to all document types being counted.

1.18 Why is this serial title's rank different than its rank with the Impact Factor?

A rank may be different because the ranks are calculated from a different database than the Impact Factor, using a different metric and a different subject classification.

Scopus has a more comprehensive coverage of serial titles than the Journal Citation Reports from which the Impact Factor is calculated, with around twice as many titles. The additional titles are also ranked amongst the titles which are ranked with the Impact Factor, and so can affect their position.

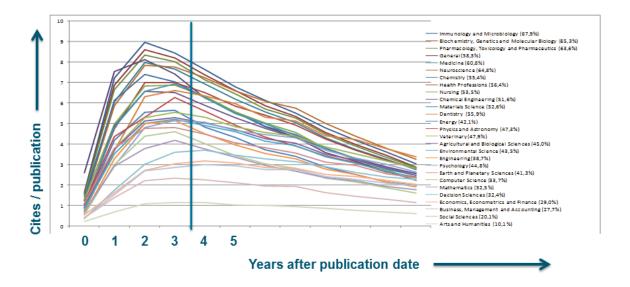
The subject classification used in Scopus is different from the subject classification used in the Journal Citation Reports. The different groupings of titles can also affect the rank.

1.19 Why does CiteScore have a three year publication window?

The aim of the publication window is to capture a representative amount of a serial title's cited content, while at the same time making sure that the content is recent enough to reflect strategic changes in the serial title. The time window that is chosen for a metric calculated for all serial titles in a multi-disciplinary database like Scopus should be a compromise that is the best fit across all subject areas.

Research shows that a 3-year publication window is the best compromise, as reported in this paper. As shown in the chart (right), 3 years is long enough to capture the citation peak of the majority of disciplines.

A shorter time window, such as 2 years, is unfair to slower moving fields such as Physics and Astronomy. A longer time window, such as 5 years, is unfair to more rapidly moving fields such as Biochemistry and Molecular Biology.



1.20 Why do you include all types of documents in the CiteScore calculation?

There are three reasons for this:

- Recognizing the total influence of a serial title on the scholarly community
- Reducing the ease of manipulation of the metric
- Disagreements over document type classification

Recognizing the total influence of a serial title on the scholarly community

CiteScore credits a serial title for all citations that it receives, regardless of the type of document that receives the citations. A citation received by a letter indicates influence on the scholarly community just as much as a citation received by a research article, and CiteScore recognizes all of these citations.

Reducing the ease of manipulation of the metric

Crediting a serial title for citations received by all document types means that all document types must also be counted in the denominator so that the metric is fair. In other words, a serial title pays a cost in its CiteScore for every document it publishes that is indexed in Scopus (except articles-in-press, and abstracts which are not indexed by Scopus), since every document has the chance to contribute citations.

Consistency in document types between the numerator and denominator makes it more difficult to manipulate CiteScore. If the denominator counted a limited set of document types while the numerator considered citations received by all document types, then editors and / or publishers of serial titles could assign documents to a type that is not counted in the denominator. These "invisible" document types could still credit the numerator if they received citations, but would not be counted in the denominator, meaning that their citation contribution would be artificially inflated.

Disagreements over document type classification

Metrics that depend on document type classification will always be open to discussion and interpretation. Scopus has "style sheets" for each document type, and we match the publisher-provided document classification to the Scopus definition of document-type. Some serial titles may have unusual document-types that it is not straightforward to assign.

CiteScore is independent of document-types, so that interpretation and opinion in this classification does not affect the metric value.

1.21 How do I compare between subject fields using CiteScore?

You should not compare between subject fields using CiteScore. This metric is not field-normalized, and different publication and citation behavior of researchers in different fields affects the values, as well as differences in performance.

You can compare between subject fields in any of the following three ways:

- Using the CiteScore percentile ranking within a subject field. Journals that are in the top 10% of distinct fields have a similar citation impact on that field, even though this percentile ranking is based on a CiteScore with a different absolute value
- Use SNIP, which is a field-normalized metric
- Use SJR, which is a field-normalized metric

1.22 What is the baseline so I know whether a CiteScore of 3.64 is good in the serial title's subject field?

The meaning of a CiteScore of 3.64 differs per subject field, because researchers in different subject fields behave differently, and there are different levels of citations.

CiteScore Percentile serves as the baseline to understand what a CiteScore value means. CiteScore Percentile compares the CiteScore of a serial title to that of others in the same subject field, and indicates the relative position of the serial title. For example, a serial title might have a CiteScore of 3.64 and a high CiteScore Percentile in its field of 93%, or a CiteScore of 3.64 and a low CiteScore Percentile in its field of 34%.

1.23 What are the benefits of CiteScore Tracker?

- CiteScore Tracker is calculated monthly, which means that it remains close to the state of the underlying data in Scopus. This is important so that users can validate CiteScore metrics themselves, on the same database that it is calculated from
- Users may find occasional errors in the Scopus database. Scopus does its utmost to index and link accurately (see this paper for an overview), but in a database of this size occasional errors are inevitable. Users are encouraged to feedback to Scopus (via the in-product support function, or by using this direct link to the feedback form: help.elsevier.com/app/asl_scopus/p/8150/) if they find an error so that it can be corrected. The monthly update ensures that these corrections are incorporated regularly into CiteScore Tracker
- You can use metrics based on recent data as input into your decisions
- Regular updates of the metric is consistent with the approach for other research metrics, so that it is easier for you to complement CiteScore metrics with other types of metrics available for articles, researchers, institutions and so on
- Serial titles that are newly indexed in Scopus receive CiteScore metrics as quickly as possible. A new serial will have a CiteScore in the year following the first year of indexing. The first Cite Score will be based on a partial year of citations (A in the example on page 5), and part of a year of publications (B in the example on page 5)

1.24 How are self-citations handled?

The definition of self-citations that is relevant for CiteScore metrics is citations made by documents published in the serial title to other documents published in the same serial title. In almost all cases, these citations are a responsible and useful behavior to indicate related documents to readers; it is reasonable to expect related papers to be published in the same serial title. Consequently, journal self-citations are included in CiteScore metrics.

1.25 How should I refer to CiteScore metrics?

The following pieces of information should be given when quoting a CiteScore metric value: name of metric; value of metric; year to which metric refers; currency of data from which metric was calculated; data source; serial title that the metric refers to. You should also include a url or link to the source of the metrics. This will have the format

www.scopus.com/sourceid/xxxxxxx

It is also good practise to quote the subject category within which a metric is calculated for CiteScore Percentile, Rank, and Quartile 2.

The minimum information you should provide is the metric name and year. A link into Scopus and the context of the metric (e.g. on a journal home page) will provide the rest of the information.

Examples of how to refer textually to a CiteScore metric value quoted for a particular serial title are:

- CiteScore™ 2013 for Journal A. Calculated by Scopus on 31 May 2014. Available from www.scopus.com/sourceid/xxxxxxx
- CiteScore™ Tracker 2016. Calculated by Scopus on 15 November 2016. Available from www.scopus.com/sourceid/xxxxxxx
- 3. CiteScore™ Percentile 2015. Calculated by Scopus on 31 May 2016 for biomedical sciences. Available from www.scopus.com/sourceid/xxxxxxx



2. The journal "basket of metrics"

2.1 Why have you added CiteScore metrics alongside SNIP and SJR?

One of the "Golden Rules" of using research metrics is that quantitative input should always be based on at least 2 metrics; this helps to prevent bias, and to prevent driving undesired changes in behaviour. This Golden Rule requires a "basket of metrics" with different characteristics from which metrics appropriate to the question can be selected. The basket needs to contain metrics that measure different ways of being excellent, and also a combination of straightforward and more complex metrics, as discussed here.

The basket of citation metrics offered by Scopus for serial titles has contained SNIP and SJR since 2010. These metrics remain a valuable part of Scopus' metrics offering for serial titles, but user feedback showed that there was still a gap. There was no simple citation metric, that users could validate themselves, to complement the more complex SNIP and SIR. Scopus has therefore filled this gap by adding CiteScore metrics.

2.2 Why have you replaced IPP in Scopus?

Each of the metrics for serial titles in the Scopus basket of metrics measures a different type of performance of serial titles. CiteScore and IPP (Impact per Publication) both measure citations per document, and so we decided to retain only CiteScore so that we could provide:

- Increased transparency for Scopus users
 - CiteScore is calculated from same version of Scopus.com that our users see
 - IPP calculated from a version of Scopus.com that is customized by **CWTS**
- Regular updates
 - CiteScore is calculated by Scopus, and can be generated quickly and regularly
 - IPP is calculated by **CWTS** by a more time-consuming process, so monthly updates are not possible
- Independence from document type classification
 - CiteScore is based on all document-types
 - IPP uses only articles, reviews and conference papers

IPP continues to be freely available from <u>CWTS</u>.

2.3 When is it useful to use a serial title metric?

A serial title metric can be used by:

- Researchers to help to determine which serial titles to read, where to publish their research, and to showcase their research outputs
- Librarians and information professionals to help to decide which serial titles to subscribe to
- Research performance managers to help to analyze their organization's publication strategy, and to encourage researchers to publish in serial titles that are aligned with institutional strategy
- Tenure and promotion committees to help to evaluate the impact of the outlets that a researcher's outputs are published in
- Publishers and editors to help to establish and monitor publication strategies

2.4 Which serial title metric should I use?

Your selection should partly be based on your preferences, and partly on the characteristics the metric needs to have to help you to answer your question. The table below will help you to make your selection.

	CiteScore	CiteScore Percentile	SNIP	SJR
Measures	Citations per document	Relative position within subject field based on CiteScore	Relative citations per document	Prestige of citing sources
Open to validation in Scopus?	Yes	Yes	No	No
Size- normalized?	Yes	Yes	Yes	Yes
Subject field- normalized?	No	Yes	Yes	Yes
Communicate magnitude	Yes	No	No	No
Update frequency	•	iteScore Tracker monthly	Annually	Annually

For example:

- If your question is about which serial title within a subject field has the highest citation impact, and you prefer to use a straightforward metric that you can validate yourself, then you could use CiteScore or CiteScore Percentile
- If you want to compare citation impact between journals in different fields, and you prefer a straightforward metric, then you should use CiteScore Percentile, but not CiteScore
- If you need to compare citation impact between journals in different fields, and are happy using a complex metric, then you could use SNIP or SJR as well as CiteScore Percentile
- If you want to compare the citation performance of a set of serial titles that were recently accepted for indexing by Scopus, then you could use CiteScore or CiteScore Percentile

2.5 When should I use CiteScore, and when should I use CiteScore Tracker?

CiteScore 2015, CiteScore 2014 and so on are static metrics and do not change. They can be used for reporting purposes, such as for showcasing the citation impact of a particular serial title.

CiteScore Tracker is a dynamic metric. It is calculated for the current year and is updated every month to provide an up-to-date view on performance of each journal title.

2.6 When should I avoid using a metric for serial titles?

You should avoid using a metric for serial titles when your question is specifically about the impact of anything that is not a serial title. For example:

- If you want to know the citation impact of a particular document, then a metric for serial titles is only suitable under some conditions
 - Say a document has been published in a serial title whose CiteScore is 2.45. It is incorrect to say that the document's citation impact is 2.45; you should use the metrics about that particular document, so that you can say, for example, that it has received 12 citations and 2 mentions in mass media
 - It is correct to state that the document has been published in a serial title whose CiteScore is 2.45
- If you want to know the citation impact of a researcher, then a metric for serial titles is only suitable under some conditions
 - Say a researcher has published an article in a journal whose CiteScore is 7.64. It is incorrect to say that the researcher's citation impact is 7.64; you should use metrics about that researcher, so that you can say their output of 6 documents has been cited 57 times, and viewed 163 times, in total
 - It is correct to state that the researcher has published an article in a serial title whose CiteScore is 7.64

2.7 When should I use journalmetrics.scopus.com and when should I use scopus.com?

Journalmetrics.scopus.com is designed to allow you to create sets of serial titles, and to look at their performance relative to each other according to the family of CiteScore metrics, SNIP and SJR. You can, for example, look at serial titles that are members of the same subject category, that are provided by the same publisher, or that are larger than a particular minimum size.

Scopus.com is designed to allow you to see the details of a single serial title, and to investigate the documents that underpin the metrics.

2.8 Why isn't there a SNIP or SJR Tracker that is updated monthly, like CiteScore?

SNIP and SJR are calculated by <u>CWTS</u> and <u>Scimago Research Group</u>, respectively, from a set of Scopus data that Elsevier provides to these groups. The time taken to ship the data, for CWTS and Scimago Research Group to customize the data sets and calculate the metrics, and for the metrics to be returned to Scopus and incorporated into Scopus' workflows, is too long to enable an update every month.

CiteScore's monthly update offers several benefits, and if these are important to help you to answer your question, then this is a reason to select CiteScore from Scopus journal basket of metrics.

2.9 How is CiteScore Percentile calculated?

CiteScore Percentile indicates the relative standing of a serial title in its subject field. Each subject field is divided into 100 equal-sized percentiles based on the number of serial titles, and a serial title is assigned to a percentile based on its CiteScore. A serial that has a CiteScore Percentile of 96% is ranked according to CiteScore as high or higher than 96% of serial titles in that category.

CiteScore Percentile is calculated by taking all serial titles with CiteScores in a particular subject field, and ordering them by their CiteScore from high to low. CiteScore Percentile for a serial title S, is calculated by applying the equation:

CiteScore Percentile of $S = [(L + (0.5 \times S)) / N] \times 100$

Where

L = number of serial titles in subject field with a CiteScore lower than X

S = number of serial titles in the subject field with CiteScore X

N = total number of serial titles in the subject field with any CiteScore

This method does not give a 100th percentile rank. Scopus rounds down to the nearest whole figure in displaying these percentiles, in line with the spirit of this calculation method.

Consider the fictional example illustrated in the table below. The serial titles in this subject field have been ranked from high to low according to their CiteScores.

For Proceedings C:

CiteScore = 1.79

L = 26 (there are 26 serials with a CiteScore lower than 1.79)

S = 1 (only Proceedings C in this subject field has a CiteScore of 1.79)

N = 29 (there are 29 serials in this subject area)

CiteScore Percentile Rank of Proceedings $C = [(26 + (0.5 \times 1)) / 29] \times 100 = 91\%$

For Journal X:

CiteScore = 0.39

L = 5 (there are 5 serials with a CiteScore lower than 0.39)

S = 2 (Journal W in this subject field also has the same CiteScore of 0.39)

N = 29 (there are 29 serials in this subject area)

CiteScore Percentile Rank of Journal $X = [(5 + (0.5 \times 2)) / 29] \times 100 = 20\%$

Serial title	CiteScore	Rank	CiteScore Percentile
Proceedings A	2.14	1	98%
Journal B	1.87	2	94%
Proceedings C	1.79	3	91%
Journal D	1.53	4	87%
Journal E	1.51	5	84%
Journal F	1.45	6	81%
Journal G	1.39	7	77%
Journal H	1.38	8	74%
Journal I	1.35	9	70%
Journal J	1.29	10	67%
Proceedings K	0.99	11	63%
Proceedings L	0.97	12	60%
Proceedings M	0.94	13	56%
Journal N	0.89	14	53%
Journal O	0.72	15	50%
Journal P	0.68	16	46%
Journal Q	0.59	17	43%
Journal R	0.57	18	39%
Journal S	0.52	19	36%
Proceedings T	0.51	20	32%
Journal U	0.46	21	29%
Proceedings V	0.42	22	25%
Journal W	0.39	23	20%
Journal X	0.39	23	20%
Journal Y	0.36	25	15%
Journal Z	0.32	26	10%
Proceedings A1	0.32	26	10%
Journal B1	0.15	28	5%
Journal C1	0.00	29	0%

Note that a journal has one CiteScore, but a different CiteScore Percentile for each subject field it is indexed in. The highest CiteScore Percentile is shown for a serial title by default, and you can investigate a serial title's relative position in the various subject fields it is part of in Scopus.com.

Note that there is an alternative and slightly simpler method that does not use the value S. It indicates the percentage of scores that fall below a given score, rather than the percentage of scores that fall at and below a given score, as implemented here. The results differ only for tied titles.

2.10 How is Document Count calculated?

Document Count is one of CiteScore's associated metrics. Document Count displayed in the context of CiteScore is the denominator of the CiteScore calculation; it is the sum of documents published in the serial title in the 3 years prior to the year the metric is calculated for (B in the example on page 5). It is shown as part of the serial basket of metrics because:

- Document Count helps to provide transparency on CiteScore
- Document Count is a valuable research metric in its own right. The size of a serial title, and whether it is growing year on year, is an indication of the raw scale of a serial title within the research community
- Document Count is a <u>Snowball Metric</u> (Scholarly Output), which has been endorsed by research-focused institutions as important in benchmarking performance

2.11 How is Citation Count calculated?

Citation Count is one of CiteScore's associated metrics. Citation Count displayed in the context of CiteScore is the numerator of the CiteScore calculation; it is the sum of citations received in one year by documents published in the 3 previous years (A in the example on page 5). It is shown as part of the serial basket of metrics because:

- Citation Count helps to provide transparency on CiteScore
- Citation Count is a valuable research metric in its own right. The citations received by a serial title is an indication of the raw impact of a journal on the research community
- Citation Count is a <u>Snowball Metric</u>, which has been endorsed by research-focused institutions as important in benchmarking performance

2.12 How is % Cited calculated?

% Cited is one of CiteScore's associated metrics. % Cited displayed in the context of CiteScore is the proportion of the documents considered in the denominator of the CiteScore calculation (B in the example on page 5) that have received at least 1 citation in the CiteScore's numerator (A in the example on page 5). For this metric, it does not matter whether one of the documents in B has received 1 or 101 citations in A; it only matters that it has been cited at least once. It is shown as part of the serial basket of metrics because:

- % Cited helps to provide transparency on the proportion of a serial title's content that is responsible for its CiteScore
- % Cited is a valuable research metric in its own right. It indicates the consistency with which a serial title's contents are reliably cited, regardless of the number of citations received (use Citation Count if this is important)


2.13. What are quartiles?

Quartiles are bands of serial titles that have been grouped together because they occupy a similar position within their subject categories. The quartiles are:

- Quartile 1: serial titles in 99-75th percentiles
- Quartile 2: serial titles in 74-50th percentiles
- Quartile 3: serial titles in 49-25th percentiles
- Quartile 4: serial titles in 24-0th percentiles

A title might have a different quartile within each different subject area it is included in. For example, Serial Title A might be categorized in "Oncology", with a CiteScore percentile of 84%, and "Cancer Research", with a CiteScore percentile of 73%; These percentiles equate to Quartile 1 and Quartile 2 respectively.

The Top 10% of serial titles can also be viewed.



3.1 When I click on the numerator of CiteScore Tracker, why is the number of citing documents different from the number shown in the CiteScore numerator?

There are two reasons for this:

- 1. CiteScore Tracker is updated every month, but the link to the citing documents is generated via a live search which is updated every day. You may notice some differences due to the currency of CiteScore Tracker generally being behind the currency of Scopus.com
- 2. Each citing document may cite multiple documents from the serial title whose CiteScore metrics you are looking at, so the number of citing documents may be lower than the number of citations

3.2 When I click on the denominator of CiteScore Tracker, why is the number of documents different from the number shown in the CiteScore denominator?

CiteScore Tracker is updated every month, but the link to the citing documents is generated via a live search which is updated every day. You may notice some differences due to the currency of CiteScore Tracker generally being behind the currency of Scopus.com.

3.3 Why can't I see all the documents underlying the numerator and denominator?

Scopus subscribers can see all documents underlying the numerator and denominator, when clicking through from the CiteScore Tracker link. Guest users of Scopus are able to see the most recent 20 documents within this set.

3.4 Why is the serial title I'm looking at in a different subject category from what I'm used to?

Scopus uses a different classification system (the All Science Journal Classification, or ASJC) from ones you might be used to. The assignment of serial titles to subject classifications is done manually, and a serial title can belong to multiple categories.

Improvements that you would like to see can be fed back for consideration via Scopus. help.elsevier.com/app/ask_scopus/p/8150/. Scopus will also ask for feedback on the general structure of the classification in 2017.

3.5 Is Scopus representative of global publisher activity?

Scopus coverage represents substantial publisher activity from all regions in the world. It is the most globally representative commercial abstracting and indexing database available.

Many major scientific publishers are located in North America and Western Europe, and therefore Scopus covers many titles from publishers located in these geographical areas. However, Scopus covers content from publishers located in more than 120 different countries from all continents.

A complete overview of the titles covered by Scopus, and their publishers, can be found in the Scopus Source List: www.elsevier.com/solutions/scopus/content.

3.6 Is Scopus time-biased towards particular publishers?

There is no bias towards any publisher with respect to the priority of processing their content. However, the different ways of sourcing content from publishers impact on the time it takes to receive and process the content.

Content is sourced from the publisher in different ways, depending on the format that is available from the publisher. Direct electronic feeds are setup wherever possible which enables fast processing of the content. Content that is not available in electronic format may be sourced from paper.

3.7 Does Scopus index all of the journals that have an Impact Factor?

The Journal Citation Reports, which hosts the Impact Factor, includes about 12,000 titles covered in Web of Science Core Collection. These are largely all also covered by Scopus. There are around 50 titles that are not indexed in Scopus either because they are in the process of being added, or because there are business reasons not to cover them such as discontinuation of coverage.

3.8 How does Scopus categorize serial titles into subject areas?

Serial titles are classified using the ASJC (All Science Journal Classification) scheme. This is done by in-house experts at the moment the serial title is set up for Scopus coverage; the classification is based on the aims and scope of the title, and on the content it publishes.

A complete overview of the ASJC classification scheme and serial title classifications can be found in the Scopus Source List and more information about classification can be found in the content coverage guide: www.elsevier.com/solutions/scopus/content.



Notes	

Notes	





Visit: journalmetrics.scopus.com

